Step-by-Step Guide

on

How To Access the Fall 2024 HIT / Coding Specialist Application by Computer

Step 1:

Visit www.bccc.edu

Step 2:

Point the cursor on the "Academics" tab to display the drop-down menu, but do not select.




If you select the "Academics" tab, it will display the screen shown below.





Step 3:

From the drop-down menu, select "Degrees, Certificates and Career Pathways".



Step 4:

Under "Associate Degrees" scroll down the alphabetized menu to find "Health Information Technology, AAS."

Or

Under "Certificate Programs" scroll down the alphabetized menu to find "Coding Specialist."

Degrees, Certificates & Career Pathways



Start with workforce training, move on to a certificate or complete your associate degree. You choose your direction. We build your future.

Associate Degrees	Certificate Programs	
Accounting, AAS	Accounting (M211)	
Addiction Counseling, AAS	Addiction Counseling (M128)	
Allied Human Services, AA	Allied Human Services (M048)	
<u>Arts & Sciences Transfer</u>	Biotechnology Lab Science (M405)	
Concentrations	Coding Specialist (M205)	
Actuarial Science, AOC, AS	Computer-Aided Drafting and Design (M717)	
Art, AOC, AA	Construction Supervision (M401)	
Music, AOC, AA	Cyber Security and Assurance (M710)	
Psychology, AOC, AA	Early Childhood Education (M251)	



Step 5:

Select **"Health Information Technology, AAS"** under <u>Associate Degrees</u> or select **"Coding Specialist"** under <u>Certificate</u> <u>Programs</u> to access the Health Information Technology or Coding Specialist page.

Health Information Technology, AAS Law Enforcement and Correctional Administration, AAS

Law Enforcement Track Correctional Administration Track

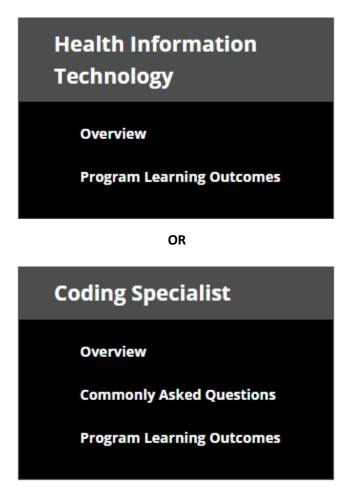
Legal Assistant, AAS Nursing, AS Office Administration, AAS

Certificate Programs

Accounting Addiction Counseling Allied Human Services Biotechnology Lab Science Coding Specialist

Step 6:

On the **"Health Information Technology"** page, or the **"Coding Specialist Certificate"** page, select **"Overview"** from the menu on the left-hand side of the screen.





Select the link for "Health Information Technology Program – Admission Application Fall 2024."

Health Information Technology Program - Admission Application Fall 2024

• When you select the link to the application, it will open in another Tab / Window.

Step 8:

Please read the application instructions carefully, and select the link located on the top portion of the application.



HEALTH INFORMATION TECHNOLOGY PROGRAM ADMISSION APPLICATION

FALL 2024

Please complete and return this form along with supportive documentation (Student Inquiry Report and an unofficial college transcript(s) from the transferring institution) via Canvas at <u>https://bccc.instructure.com/enroll/8WLYCP</u> on or before **Friday April 26, 2024.** If you have previously submitted official transcripts, please attach unofficial transcripts to this application. The Admissions Committee will review applications within two (2) weeks of the respective deadline.

PLEASE PRINT OR TYPE: Please type to assist us in contacting you in a timely manner.

<u>Step 9:</u>

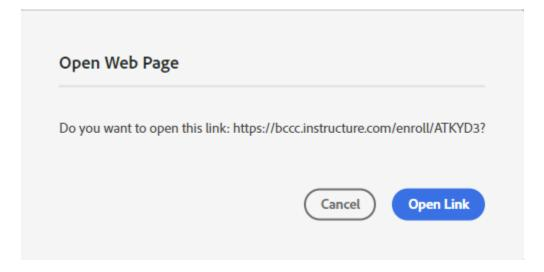
Select the link to access the Canvas site with further instructions on how to submit the application, and to return the form, application, and all transcript:

https://bccc.instructure.com/enroll/8WLYCP

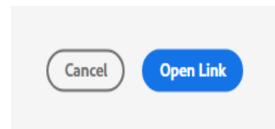


Step 10:

Once selected, a dialogue box will open, asking you to "Open Link".

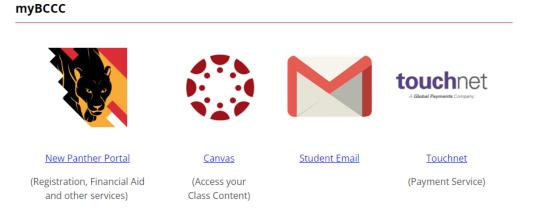


Select, "Open Link".



Step 11:

The link will route you to the myBCCC page where you will select "Canvas" (as indicated on the application).





Step 12:

Enter *your* personalized BCCC login information. For example:

- Student: John Doe
- Username: jdoe0000@student.bccc.edu
- Password: iamlove@222

	Sign In	
Username		
1		
Password		
Remember i	me	
	Sign In	

Step 13:

Once logged in, you will see "Enroll in Course".

Enroll in HIT 2023-2024 Application

You are enrolling in HIT 2023-2024 Application

View Privacy Policy

Enroll in Course

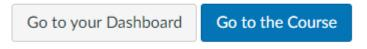


Select the option to "Enroll in Course".

Enroll in Course

Step 14:

Once Enrolled, you will see the option to "Go to the Course". Select, "Go to the Course."



You may also access the course "Health Information Technology" by selecting the "Dashboard" or "Courses" options on the left-hand side.

/





Step 15:

Once selected, you will be greeted by the **"Home"** page which has detailed information about submitting the application.

Home	LIT 2023	-2024 Application
Assignments		
Discussions		
Grades		HEALTH INFORMATION TECHNOLOGY (HIT) PROGRAM
People		
Pages	To submit the admission application, please click on the "Assignments" tab. Submit all materials indicated on the application by the deadline. Upload and submit the required documents as ONE	
Files		t in PDF format by selecting the "Start Assignment" option on the top right-hand side
Syllabus	of the screen. Arrange the application and supporting documents as ONE document in this order: HIT FALL 2024 Application, BCCC Student Inquiry Report, also called "Unofficial Transcript", and ALL	
Modules		Inofficial Transcripts from all previously attended colleges/universities.
Collaborations		
Student Support		Certificate Option
Chat	What are the requirements for the Health Information Technology (Certificate) program?	
McGraw Hill Campus	Pre-Program Entry Requirements:	
Tutoring Services	PRE 100	Preparation for Academic Achievement
Transfer Services	AHP 130	Medical Terminology
eTutoring	ENG 101	English Writing
Newsela	BIO 202	Anatomy & Physiology I
Google Drive	BIO 203	Anatomy & Physiology II
tophat	MAT 107	Modern Elementary Statistics

Pease **READ** <u>everything</u> carefully, from the <u>top</u> of the page to the <u>bottom</u> of the page for detailed information on how to submit the application and supporting documents as **ONE** complete document / packet under the **"Assignments"** tab. A friendly reminder:

- Please **READ** <u>all</u> the information on the "Home" page carefully.
- Please **READ** all the information on the "Home" page carefully.
- Please **READ** <u>all</u> the information on the **"Home"** page carefully.
- Please **READ** <u>all</u> the information on the **"Home"** page carefully.
- Please **READ** <u>all</u> the information on the **"Home"** page carefully.
- Please **READ** <u>all</u> the information on the **"Home"** page carefully.
- Please **READ** <u>all</u> the information on the "Home" page carefully.
- Please **READ** <u>all</u> the information on the "Home" page carefully.
- Please **READ** all the information on the "Home" page carefully.

